E-Mobility

"Pure Play"

Investor/Analyst Presentation

H1 2018 - Group Interim Report







Executive Summary: Highlights H1/2018

7 758 %

7 € 18.1 million

7 144 employees

Revenues (previous year: € 10.6 m)

(June 30, 2017: 78)

On the way to a new level

7 € 1.7 million

7 € 0.1 million

EBITDA (previous year: € 0.2 m)

EBIT (previous year: € -0.7 m)



Agenda

- Introduction of Voltabox
- Business Overview
- Financials



Corporate Development



 Mother company paragon founded by Klaus Dieter Frers (as private ownership)



Certification as automotive Tier 1 for electronics



 IPO of paragon AG (now paragon GmbH & Co. KGaA) at Frankfurt Stock Exchange



Market entry into Lithium-Ion Batteries:
 E-Mobility launched as a new business segment of paragon AG




 Foundation of Voltabox as legal entities in Germany and the US (100% subsidiaries of paragon AG)



 Voltabox IPO in Frankfurt after change of legal form into a stock corporation with Voltabox of Texas, Inc. as a 100% subsidiary



- Acquisitions of Concurrent Design, Inc. and of Navitas Systems, LLC. as achieved key milestones in the expansive M&A growth strategy
- Rearrangement of intralogistics partner agreement required for targeted market leadership / Start of direct sales activities in the intralogistics market






Location Overview

 With 169 FTE*, technology hubs and state-of-the-art production facilities, Voltabox is well positioned to grow its business on a global scale.



Investor/Analyst Presentation



OFTE**

V⊕LTAB⊖X
Kunshan Co., Ltd.

Winshan Co., Ltd.

Kunshan (China)**

62 FTE in Research & Development (37%)

Research & Development

^{*} Full time equivalents (FTE) incl. 25 temporary employees in Delbrück, as of June 30, 2018 ** In the course of formation



Management Team

Management Board



Jürgen Pampel, CEO

- Former Head of Electromobility business unit at paragon
- Various leadership positions at paragon since 2004
- Design Engineering graduate



Andres Klasing, CFO


- Joined Voltabox in 2017
- Former Head of Accounting & Controlling at paragon since 2016
- Various finance positions for Bertelsmann group
- Business administration (VWA) / Engineer (FH) graduate

Supervisory Board



Klaus D. Frers, Chairman

- Founder / majority owner & CEO of Automotive Tier 1 paragon GmbH & Co. KGaA
- Former CEO of Voltabox
- Received numerous awards for entrepreneurial activities
- Leadership positions at AEG-Telefunken and Nixdorf Computer
- Mechanical Engineering graduate



Prof. Dr. Martin Winter, (Deputy Chairman)

- Professor at the Institute of Physical Chemistry at the University of Münster
- One of the most renowned German scientists in the energystorage field with a focus on Lithium-Ion batteries



Hermann Börnemeier

- Shareholding director of Treu-Union Treuhandgesellschaft mbH, a tax consultancy
- Long-term advisor to the parent company paragon GmbH & Co. KGaA



Agenda

- Introduction of Voltabox
- Business Overview
- Financials



E-Mobility Pure Play

Structural representation of a battery system

Base Components **Battery** Cells

Battery Modules Battery System

Robust housing with

Master ECU

Power switchers

DC/DC converters

Compensators

Fuses / Resistors


Climate systems

integrated fixing points





- Anode
- Cathode
- Electrolyte
- Cell Housing
- Insulation Strips



Cylindrical cells

- Prismatical cells
- Pouch cells

in different Li-Ion chemistries

- LFP
- NMC
- LTO
- (NCA)

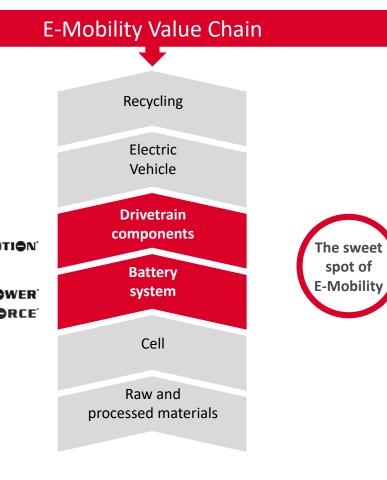


- Module cases with integrated
- Cooling Devices
- BMS Slave Circuit
 Data interfaces Board
- Sensors
- Wiring Loom
- Lids
- Sealings
- Rupture Discs

(Chargers, cable rewinds)

in various low and high voltage versions

VOLTAMOTION VOLTAPOWER' **VOLTAFORCE**



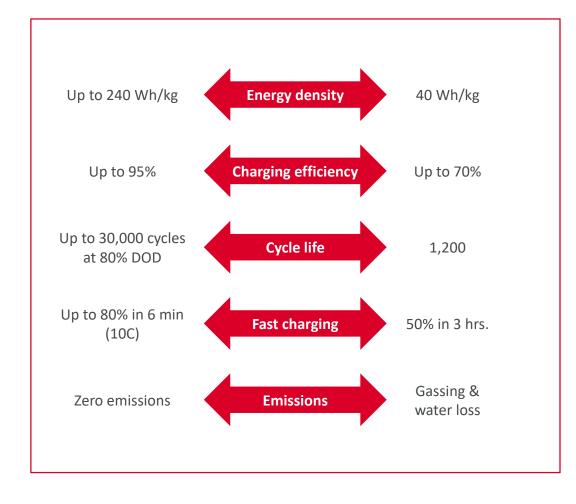


Li-Ion vs. Lead-Acid Technology



Additional advantages:

- No memory effect (opportunity charging)
- Very low self-discharge
- No maintenance
- Full functionality at low temperatures
- Optimum control and (remote) monitoring







Li-Ion-Battery Technology Overview

Available Li-Ion Cell Chemistry

- Li-lon chemistries are replacing the leading battery technologies of the past like Nickel-Metal Hydride, Nickel Cadmium and Lead-Acid
- Future technological developments are also carefully tracked and evaluated by Voltabox
- New lithium based technologies like Li-Air, Li-Sulfur and Lithium Solid State cells are expected to achieve market readiness around 2023

Cell Supplier Base XALT Energy SYSTEMS Kokam Volence* TOSHIBA

Li-Ion Cell Chemistry Types used by Voltabox

Lithium Iron Phosphate (LFP)

- Nominal cell voltage: 3.2 V to 3.3 V
- No risk of thermal runaway (in case of an accident)
- High cycle stability of up to 4,000 cycles at 80% DoD
- Large operating temperature range -20/+ 55 °c
- High energy density (125 Wh/kg and 292 Wh/l)
- Using only a small portion of rare earths

Nickel Manganese Cobalt (NMC)

- Nominal cell voltage: 3.6 V to 3.7 V
- High cycle stability of at least 6,000 cycles at 80% DoD
- Great operating temperature range of -30/+ 60 °C
- High energy density (136 230 Wh/kg and at least 309 Wh/l)

Lithium Titanium Oxide (LTO)

- Nominal cell voltage: 2.3 V
- Highest cycle stability of up to 30,000 cycles at 80% DoD
- High level of safety thanks to LTO anode
- Great operating temperature range of -30/+ 55 °C
- Energy density of 96 Wh/kg or 202 Wh/l
- Great SoC range useable with the highest performances

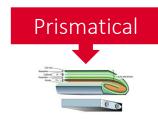


Agnostic Approach to Cell Types



A spirally wound design (jelly-roll).

Designated by size, e.g. 26650 cylindrical battery (Diameter: 26mm, length: 65.2 mm; code for cylindrical shape: 0)



A prismatical design indicate a flat battery design. The stacks can be wound (as shown in the photo) or stacked (with alternating cathode/separator/anode structure). The stacks are usually inserted into rigid casing to form prismatic



Rather than rigid metallic casing, conductive foil-tabs are welded to the electrodes and seal the battery fully. The tacks inside can be wound or stacked. Swelling and gassing could be a concern for pouch cells

Cell Package	Impedance	Thermal	Tabbing	Cell Cost	Battery Cost
Cylindrical	Poor	Poor	Minimal	Medium	High
Prismatical (Wound)	Poor	Poor	Minimal	Medium	Medium
Prismatical (Stacked)	Good	Poor	High	High	Medium
Pouch (Wound)	Poor	Good	Minimal Medium		High
Pouch (Stacked)	Good	Good	High	High	High

Source: IDTechEx



Li-Ion Battery System Supplier for Industrial Applications

- Many years of experience in development and production of electronic components (via parent company paragon GmbH & Co. KGaA)
 - Exceptional integration power (experience in automotive interfaces)
 - Mindset focus on applications
 (authentic added value solutions)
 - Superior realization processes
 (short time-to-market with modular kit)





Market Penetration by Voltabox

















Today:

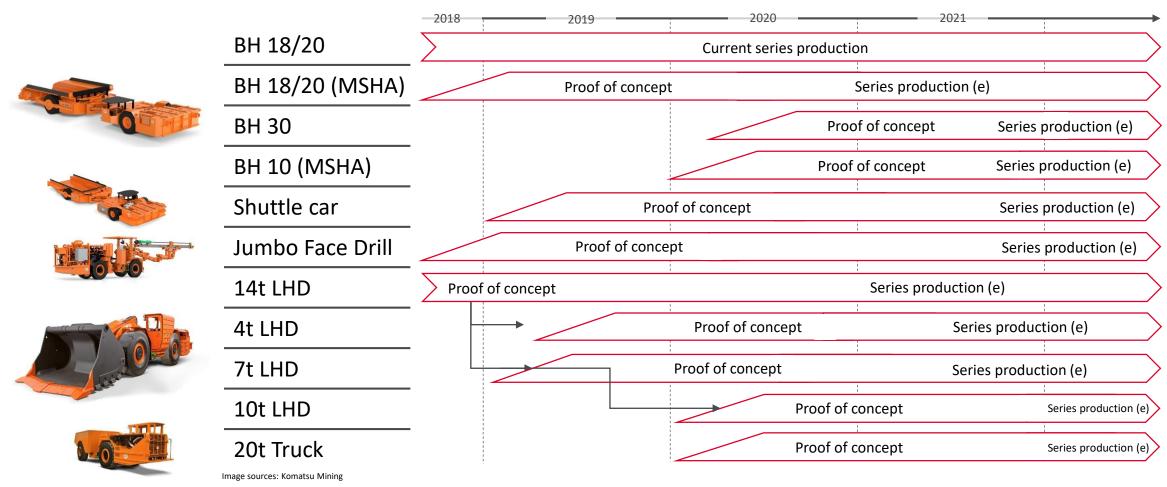
- Q2 2014: First major US-contract for battery systems in trolleybuses
- Q2 2016: Exclusive strategic partnership with leading mining equipment provider
- Q4 2016: Expansion of intralogistics market with batteries for Automated Guided Vehicles
- Q3 2017: First selected mass market entry with starter batteries for motorbikes
- Q4 2017: First strategic partnership in the area of agriculture and construction
- Q1 2018: Acquisition of the engineering services provider Concurrent Design
- Q2 2018: Strategically important rearrangement of intralogistics partner agreement
- Q2 2018: Takeover of Navitas systems and entry into production of customized battery cells

Significant future growth prospects backed by strong 60-month order backlog of € 740 million* weighted 100 percent

* As of June 30, 2018



Roadmap for Electrifying the Komatsu Fleet





New Agreement for Targeted Market Leadership

In June 2018 Voltabox rearranged the strategically important agreement with Triathlon for a close partnership in order to supply the market with innovative and technologically advanced Lithium-Ion batteries.

Early implementation of a differentiation strategy with three essential manufacturing and sales players: Voltabox, Triathlon, Navitas

Ensuring an accelerated market penetration at Voltabox' own pace in Europe and the USA in order to achieve market leadership

Creating competitive advantages through technological know-how transfer

Creating barriers to market entry for competitors by securing access to specific resources/components

Time and cost advantages compared to own development work

Additional development of the (shared) margins from the end customer business (compared to the previous module sales)





Market Potential for Voltabox

Battery market value by end markets (USD bn.)*

- Overall usage of batteries will increase due to e-mobility mega trend
- Ongoing substitution of lead acid batteries resp. diesel generators by lithium-ion batteries in occupied submarkets
- 11% global market growth expected for battery systems in current Voltabox end markets in 2018

Current Voltabox end markets HEV/PHEV buses over 5 meters, forklift/intralogistics, mining vehicles/equipment

Future Voltabox end markets

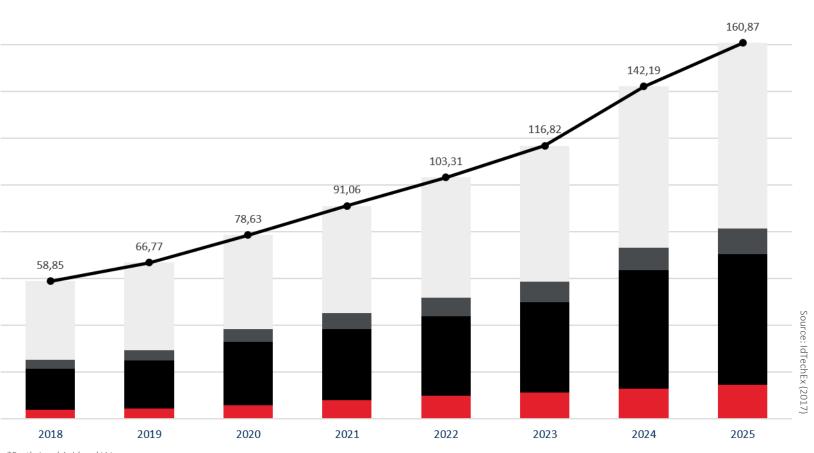
Construction & agriculture, Pure Electric Buses over 5 meters, Airport, Car (hybrid) – PHEV, microEV, etc.

Further potential Voltabox end markets

Delivery trucks & other onroad excl. buses, indoor cranes/platform lifters, pedelecs/e-bike, motorbike, etc.

Others

Pure electric cars (premium & mainstream), microEV – 3 wheel & rickshaw, wearables, consumer, military, etc.



*Partly Lead Acid and Li Ion



Voltabox Growing Into a New Dimension

New facilities, more sites

- Tripling of production area (esp. in USA) and space expansion for R&D as well as administrative functions
- Foundation of Voltabox Kunshan Co., Ltd., Kunshan, China (3,400m2)

Increase of resources and brilliant minds

- R&D staff to increase to a total of 70 employees in FY 2018
- Further setting up of the R&D site in Aachen

Innovative products, new markets

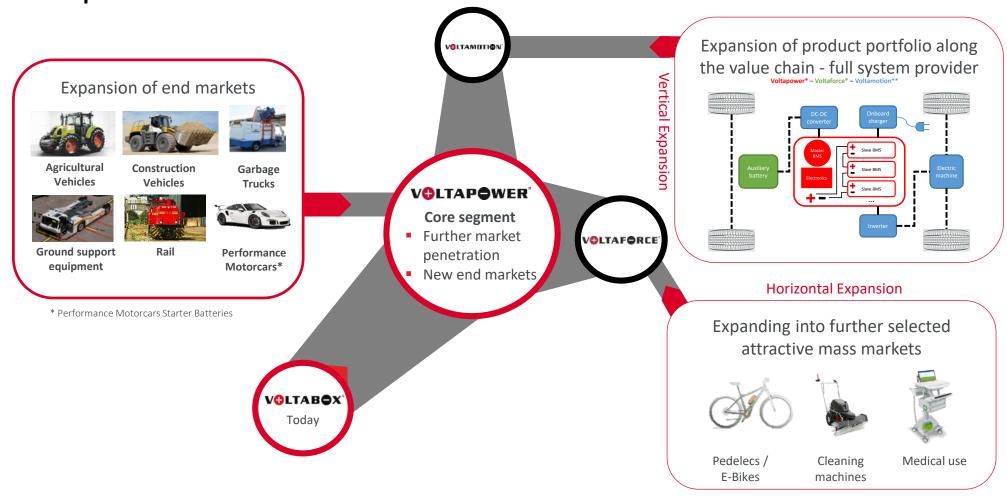
- Expanding product portfolio into selected mass markets
- Entering into new market segments (i.e. airport ramp, rail, pedelecs/E-Bikes)

Pushing organic growth by M&A

 Working on the integration of acquired companies (esp. Navitas Systems) and on further precisely fitting M&A opportunities, e.g. to accelerate market penetration



Multiple Growth Paths






USPs of Voltabox

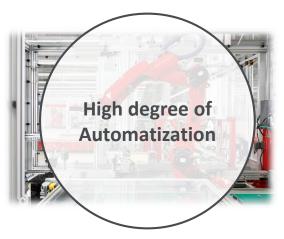










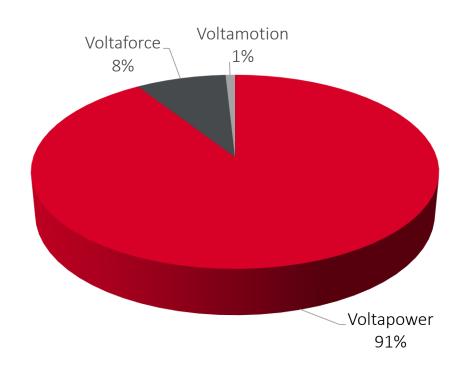




60-Months Order Backlog (Q2 2018 – Q2 2023)

- Total 60-months order backlog amounts to more than € 1bn*.
- Thereof approx. 74% signed orders and framework agreements (weighted with 100%)
 - Estimated order backlog is weighted according to the expected lifetime and the probability of occurrence
 - Serves as base for planning
 - Evaluation system in place since inception in 2011

60-months order backlog with 100% weighting as of H1/2018



* As of Jun. 30, 2018



Agenda

- Introduction of Voltabox
- Business Overview
- Financials



Key Figures for the Group from H1 Report 2018

Strong Financial Background

- Equity ratio of 91.5 % (equity: € 154.9 million)
- Liquid funds of € 74.2 million
- Balance Sheet Total: € 169.2 million

Profitability on track

- EBITDA increased 758 % to € 1.7 million
- EBIT margin at 0.6 %

Dynamic Growth in all areas

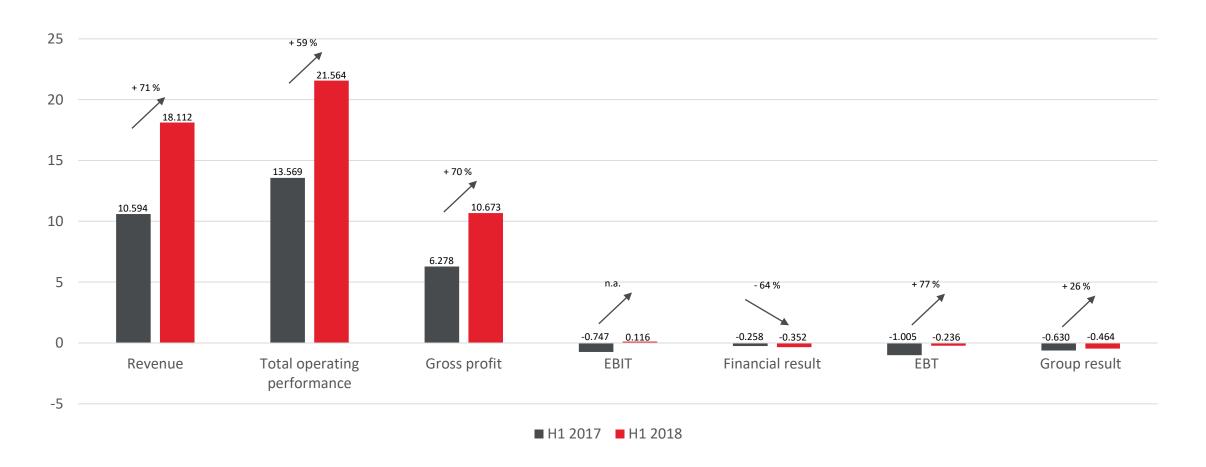
- Group revenue increased 71 % to € 18.1 million
- FTE up 45.5 % to 144 (excl. 25 temporary employees)

Successful Execution of Growth Strategy

- Entry into direct sales activities in Intralogistics
- Auspicious Takeover of Navitas Systems for € 37 million incl. excellent market access in the US
- Investments of € 3.5 million as expected



Top Line Growth with Increasing Profitability





H1/2018 Cash Flow Statement

- Large increase in trade receivables owing to very good business development in the Voltapower segment and sales financing support for main Voltabox partner (limited to 2018)
- Other non-cash expenses increased due to currency effects
- Significant decrease in trade payables and other liabilities of € 7,798m
- Slightly increased amortization of noncurrent fixed assets

Free Cashflow:
€ -28.1m
(Previous year:
€ 1.9m)

€ -24.6m

(Previous year: € 4.4m)

Cash flow from operating activities*

€ -3.5m

(Previous year: € -2.5m)

Cash flow from investment activities*

€ -0.3m

(Previous year: € -0.5m)

Cash flow from financing activities*



New R&D Capabilities: Takeover of Concurrent

Concurrent Design is an engineering services provider located in Austin, Texas with proven and long-standing expertise in R&D

More than 20 highly skilled

employees,

mostly engineers, software developers & project managers

Expertise from more than 1,700

successfully completed **projects**

Multiple boost of

velocity for Voltabox by additional resources





On Way to Market Leadership: Acquisition of Navitas



Voltabox took over Navitas Systems for €40m in order to accelerate market penetration in the market segments of particularly rapid growth.

Navitas has established a market-leading position in the region with its "Starlifter" batteries.

With the acquisition, Voltabox have come a great deal closer to the goal

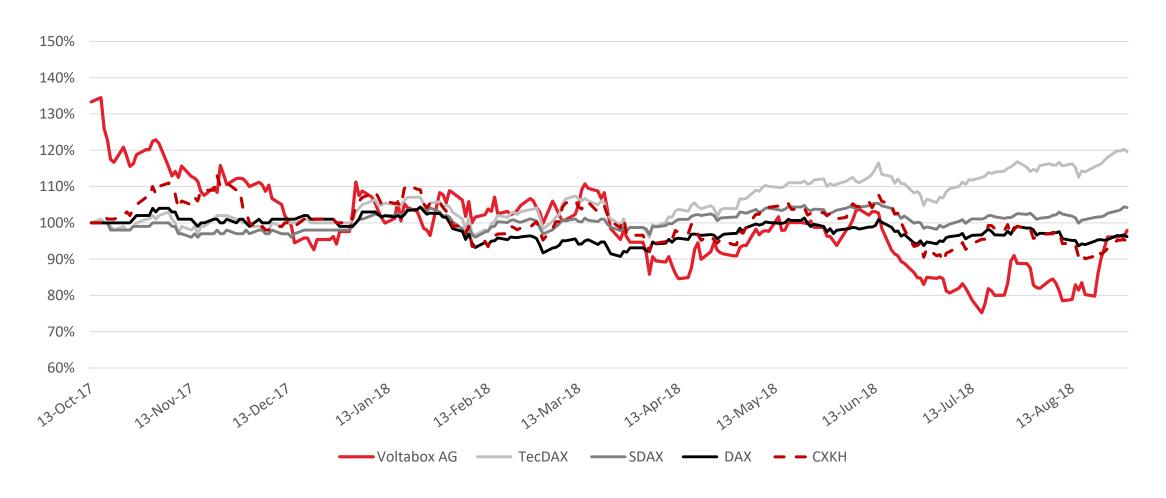
of becoming the **global market leader** in the field of battery systems for intralogistics.

Navitas opens up new applications and thus completely new prospects

in the North American market.



Performance of Voltabox Share (VBX)





Updated Forecast 2018

71 € 65-70 m

Revenues 2018 (e)*

* In the course of the acquisition of Navitas System – expected initial consolidation in Q3 2018

7 ca. 7 %

EBIT margin 2018 (e)**

**Considering € 2m add. expenses from rearrangement of intralogistics partner agreement



Forecast and Analyst Consensus

Financial performance indicators of Voltabox AG	2017	7	2018	
[in € million / as indicated]	Forecast	Results	Forecast (old)	Forecast (new)
Group revenue	25	27*	Approx. 60	Approx. 65-70**
EBIT margin	Slightly positive	2.1%	Approx. 10%	Approx. 7%***
Analyst estimates	2017	2017		
Group revenue	25.5	25.5		
EBIT margin	0.8%	0.8%		
			parent company paragon AG (now paragon G of Navitas System – expected initial consolida	

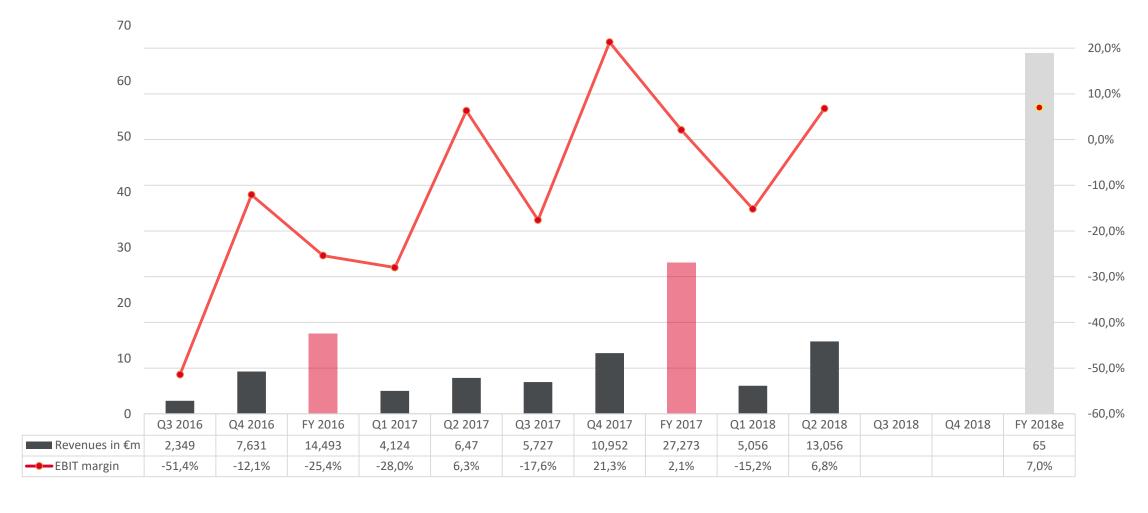
***Considering € 2m add. expenses from rearrangement of intralogistics partner agreement



Financials Appendix

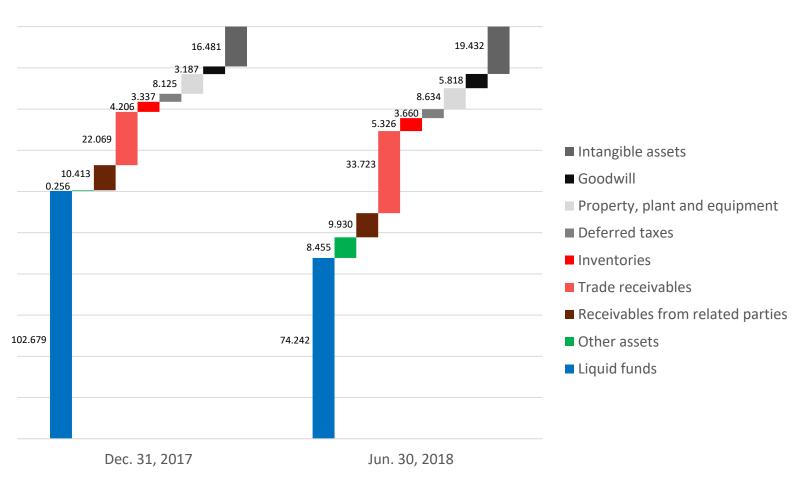


H1/18: Revenues & EBIT Margin Development





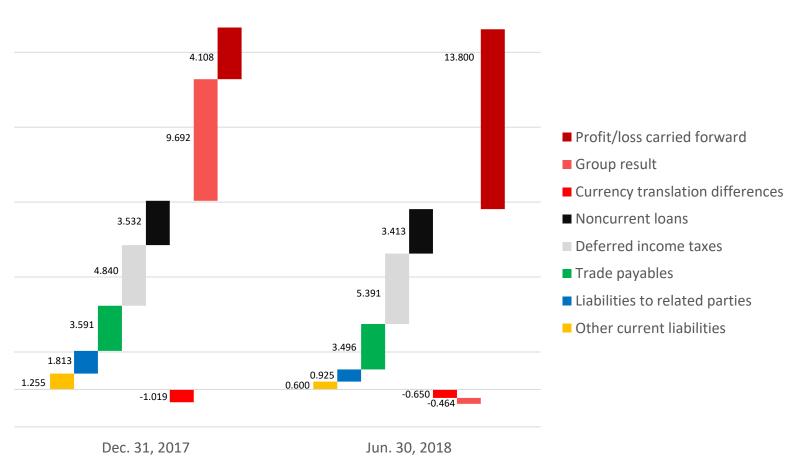
H1/18: Significant Changes of Group's Assets



- Increase in noncurrent assets by € 6.4m
 - Intangible Assets up € 3.0m owing own work capitalized
 - Increased Goodwill as a consequence of the Concurrent Design acquisition
- Decrease in current assets by € 7.9m
 - Increase in Trade Receivables about € 11.7m due to sales supporting activities in intralogistics
 - Other assets up € 8.2m due to the capitalization of the one-time investment subsidy for capacity expansion granted by Voltabox due to the revised cooperation agreement with the partner Triathlon
 - Liquid funds went down about € 28.4m mainly through operating expenses in connection with the dynamic growth strategy



H1/18: Significant Changes of Equity and Liabilities

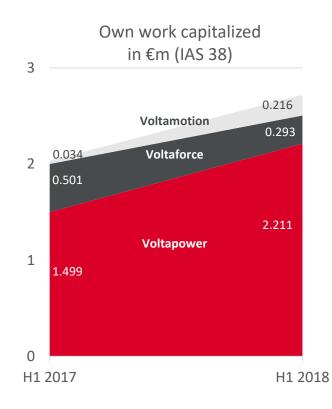


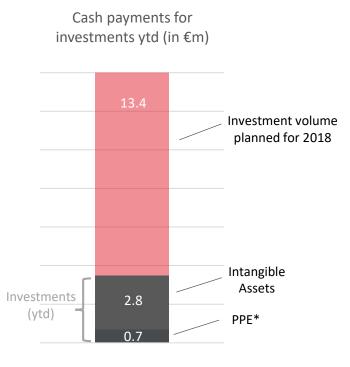
- Equity remained nearly unchanged at € 154.895m
- Noncurrent provisions and liabilities slightly increased to
 € 8.818m
- Current provisions and liabilities decreased about € 1.9m to € 5.507m
 - Liabilities to related parties went down about € 0.9m
 - Other current liabilities reduced about € 0.7m



H1/18: Investing in Further Growth

- CAPEX breakdown: € 10.9 million in Germany and € 2.5 million in the US
- Capitalized development costs expected to increase by 6.6%
- Investments year-to-date at € 3.5m (thereof € 2.8m Intangible Assets)
- Own work capitalized mainly in the Voltapower segment – increased R&D in the Voltmation segment





^{*}Property, Plant and Equipment



FY17: Highlights

Strong Financial Position

- Equity ratio of 90.8 % (equity:
 € 154,990 million)
- Liquid funds of € 102.7 million

Increasing Profitability

- EBITDA increased 240,9 % to € 3 million
- EBIT margin at 2.1 %

Dynamic Top Line Growth

 Group revenue increased 88.2 % to € 27.3 million

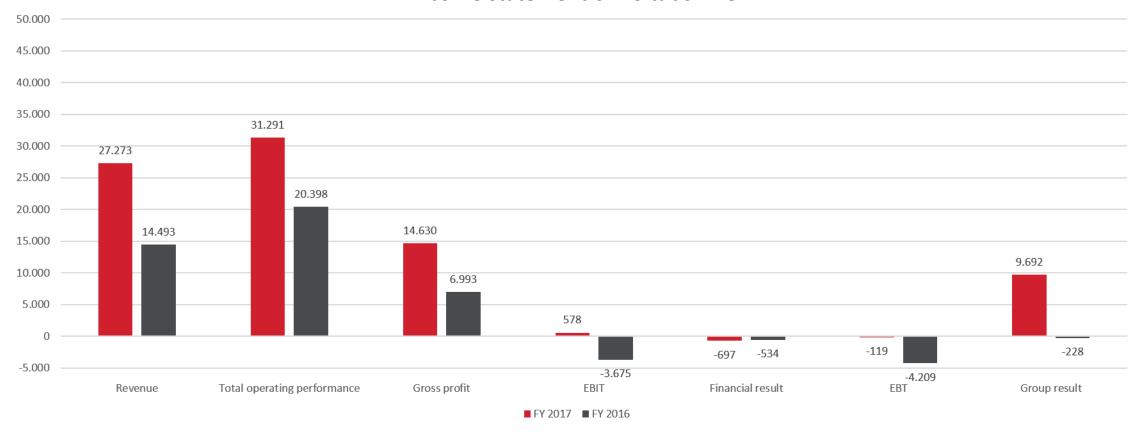
Set for Future Growth

- Launch of a new R&D site in Aachen
- € 5.2 million internal R&D (R&D ratio 19.0 %)




FY17: Top Line Growth with Increasing Profitability

Selected parameters from the consolidated income statement of Voltabox AG





FY17: Investments as a Key Factor





Free

Cashflow:

€ -20.9m

(2016: € 0.4m)

FY17: Cash Flow Statement

- Significant increase in trade receivables owing to strong revenue in Q4/17
- Reduction in trade payables as planned in consequence of the IPO
- Increase in payments for investments in intangible assets by 9.0% amounting to € 5.3 million (prior year: € 4.9 million)
- Increased amortization of noncurrent fixed assets
- Cash and cash equivalents increased to € 102.7 million as of the end of the reporting period (prior year: € 0.9 million)

€ -15.0m

(2016: € 6.6m)

Cash flow from operating activities*

€ -6.0m

(2016: € -6.2m)

Cash flow from investment activities*

€ 122.7m

(2016: € -0.2m)

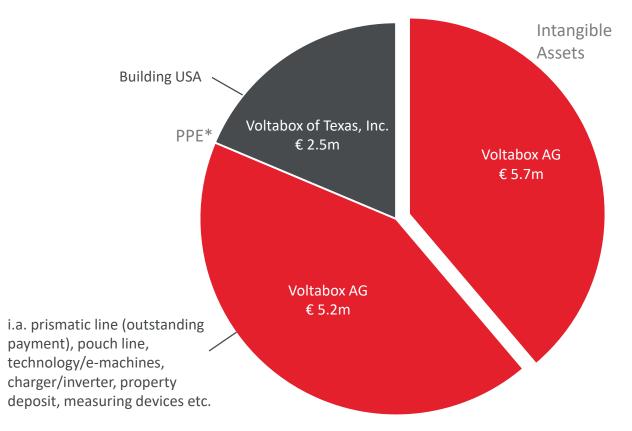
Cash flow from financing activities*

* FY 2017



FY17: Investment Plan 2018

- Total investment volume of € 13.4m in 2018
- Thereof € 10.9m in Germany and
 € 2.5m in the US
- Capitalized development costs expected to increase by 6.6%



*Property, Plant and Equipment



Financial Calendar

•	Jan. 11/12,	Oddo Forum, Lyon
٠	Feb. 1,	Bankhaus Lampe German Corporate Conference, London
٠	Feb. 21/22,	12. Oddo-BHF German Corporate Conference, Frankfurt am Main
٠	Mar. 13,	Annual report 2017
٠	Apr. 18-20,	Bankhaus Lampe Deutschlandkonferenz, Baden-Baden
٠	May 8,	Interim release as of March 31 – 3 months
•	May 9,	Annual general meeting, Delbrück
•	May 16,	Berenberg Investor Forum at The Battery Show, Hannover
٠	Jun. 7,	quirin Champions 2018, Frankfurt am Main
•	Jun 21/22,	Berenberg Pan-European Discovery Conference
•	Aug. 21,	Interim release as of June 30 – 6 months
•	Sep. 3/4,	Equity Forum Fall Conference, Frankfurt am Main
•	Oct. 25	Berenberg Discovery USA Conference, New York
٠	Nov. 13,	Interim release as of September 30 – 9 months
•	Nov. 26-28,	Deutsches Eigenkapitalforum 2018, Frankfurt am Main



Disclaimer

This presentation is given to you in strict confidence. By attending the presentation, you agree that no part of this presentation or disclaimer may be disclosed, distributed or reproduced to any third party without the consent of Voltabox AG ("Voltabox").

This presentation is being provided for the sole purpose of providing the recipients with background information about Voltabox's business. This presentation, including the information contained in this disclaimer, does not constitute an offer, invitation or recommendation to subscribe for or purchase any security and neither the presentation, disclaimer nor anything contained in them forms the basis of any contract or commitment. This presentation does not purport to summarize all information that an investor should consider when making an investment decision. It should be read in conjunction with Voltabox's other continuous disclosure announcements. Before making an investment decision you should consider whether it is suitable for you in light of your own investment profile and objectives and financial circumstances and the merits and risk involved.

No representation, express or implied, is made as to the fairness, accuracy, completeness or correctness of information, opinions and conclusions contained in this presentation, including the accuracy, likelihood of achievement or reasonableness of any forecasts, prospects, returns or statements in relation to future matters contained in the presentation ("forward-looking statements"). Such forward-looking statements are by their nature subject to significant uncertainties and contingencies and are based on a number of estimates and assumptions that are subject to change (and in many cases are outside the control of Voltabox and its Directors) which may cause the actual results or performance of Voltabox to be materially different from any future results or performance expressed or implied by such forward-looking statements. Forward looking statements are provided as a general guide only and should not be relied upon as an indication or guarantee of future performance.

To the maximum extent permitted by law, neither Voltabox nor its related corporations, directors, employees or agents, nor any other person, accepts any liability, including, without limitation, any liability arising from fault or negligence, for any loss arising from the use of this presentation or its contents or otherwise arising in connection with it.

You represent and confirm by attending and/or retaining this presentation, that you accept the above conditions.



Company Contact

Voltabox AG

Investor Relations

Dr. Kai Holtmann

Artegastraße 1

D-33129 Delbrück

Phone: +49 (0) 5250 9930-964

E-Mail: investor@voltabox.ag

